

DT322X220034Z240201B

Features:

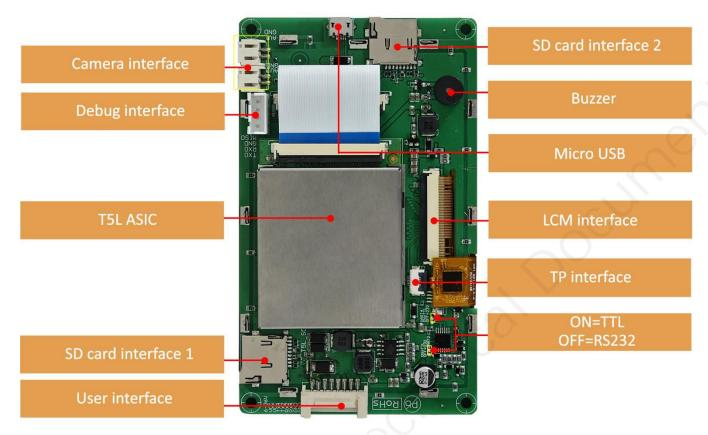
- Based on T5L2, running DGUS II system.
- 4.3-inch, 800*480 pixels resolution, 16.7M colors, IPS-TFT-LCD, wide viewing angle.
- Capacitive touch screen.
- Supports single-channel 1080P HD display or dual-channel 720P simultaneous display.
- Supports camera zooming, screenshot saving, and video recording functions.





1. Hardware and interface

1.1 Hardware interface



Hardware interface



1.2 Hardware and interface description

| No. | Name | Description |
|-----|---------------------|---|
| 1 | T5L2 ASIC | Developed by DWIN, mass production in 2019,1MBytes Nor Flash on the chip, 512KBytes used to store the user database. Rewrite cycle: over 100,000 times |
| 2 | LCM interface | FPC50_0.5mm, RGB interface |
| 3 | CTP interface | COB structure, IIC interface |
| 4 | User interface | 8Pin_2.0mm socket for power supply and serial communication. Download rate(typical value): 12KByte/s |
| 5 | Flash | 16MBytes NOR Flash, for fonts, pictures and audio files. Rewrite cycle: over 100,000 times |
| 6 | Buzzer | 3V passive buzzer |
| 7 | SD card interface 1 | FAT32. Download files by SD interface can be displayed in statistics. Download rate: 4Mb/s |
| 8 | SD card interface 2 | Support saving camera image data |
| 9 | Debug interface | 4Pin_ 2.54mm interface, not open for use |
| 10 | Micro USB interface | Used for R11 firmware burning |
| 11 | Camera interface | 2pin_ 2.0mm horizontal interface(supports connecting single 1080P or two 720P cameras, and when connecting two channels, the cameras must be of the same type. Total transmission frame rate: 24 frames per second) |



2. Specification parameters

2.1 Display parameters

| LCD Type | IPS, TFT LCD |
|------------------------|---|
| Viewing Angle | Wide viewing angle, 85°/85°/85° (L/R/U/D) |
| Resolution | 800×480 pixels (support 0°/90°/180°/270°) |
| Color | 24-bit 8R8G8B |
| Active Area (A.A.) | 95.04mm (W) ×53.86mm (H) |
| View Area (V.A.) | 96.54mm (W) ×55.36mm (H) |
| Backlight Mode | LED |
| Backlight Service Life | >20000 hours (Time of the brightness decaying to 50% on the condition of continuous working with the maximum brightness) |
| Brightness | 250nit |
| Brightness Control | 0~100 grade (When the brightness is adjusted to 1%~30% of the maximum brightness, flickering may occur and is not recommended to use in this range) |
| Note:You can use dynam | iic screen saver wallpapers to avoid afterimages caused by fixed page display |

Note: You can use dynamic screen saver wallpapers to avoid afterimages caused by fixed page display for a long time.

2.2 Touch parameters

| Туре | CTP (Capacitive touch panel) |
|---------------------|---|
| Structure | G+G structure with surface cover of tempered glass |
| Touch Mode | Single point touch and support continuous sliding touch |
| Surface Hardness | 6H |
| Light Transmittance | ≥85% |
| Life | >20000 hours |



2.3 Serial interface parameters

| Mode | UART2: ON=TTL/CMOS; OFF=RS232 (Defaulted RS232) UART4: ON=TTL/CMOS; OFF=RS232 (Only available after OS configuration) | | | | | | |
|-----------------|---|---|-----|-----|------|--|--|
| | Test Condition | Min | Тур | Max | Unit | | |
| | Output 1, lout =-4mA | 4.78 | 5.0 | - | V | | |
| Voltage Level | Output 0, lout = 4mA | - | - | 0.4 | V | | |
| | Input 1 | 2.5 | 5.0 | - | V | | |
| | Input 0 | - | - | 1.0 | V | | |
| Baud Rate | 3150~3225600bps, typica | 3150~3225600bps, typical value of 115200bps | | | | | |
| Data Format | UART2: N81 UART4: N81/E81/O81/N82 , 4 modes (OS configuration) | | | | | | |
| Interface Cable | 8Pin_2.0mm | | .() | | | | |

2.4 Electrical specifications

| Rated Power | <5W | <5W | | | | |
|-------------------------------------|-------------------|-----------------------------|--|--|--|--|
| Operating Voltage | 6~36V, typical va | 5~36V, typical value of 12V | | | | |
| O | 260mA | VCC=12V, max backlight | | | | |
| Operating Current | 100mA | VCC=12V, backlight off | | | | |
| Recommended power supply: 12V 1A DC | | | | | | |

2.5 Operating environment

| Operating Temperature | -20℃~70℃ (12V @ 60% RH) |
|-----------------------|------------------------------------|
| Storage Temperature | -30℃~80℃ |
| Conformal Coating | Yes |
| Operating Humidity | 10%~90%RH, typical value of 60% RH |



3. Reliability test

3.1 Electrostatic discharge test

Test temperature: 25°C. Test humidity: 50%RH.

Test process: the product was placed on the test bench to perform contact and air discharge in turn of the serial screen iron frame and display area as shown in Fig.3.1 below. During the experimental process, it was observed whether the screen is dead, black, white, splash, or reboot. According to the experiment results, the performance is in line with the criteria GB/T 17626.2 B level and above.

Table 1: Electrostatic Discharge Immunity (Air Discharge)

| | Test Levels | | | | | | | | |
|-----------------------|-------------|------|------|------|------|------|-------|-------|--|
| Test Points Locations | -2kV | +2kV | -4kV | +4kV | -8kV | +8kV | -15kV | +15kV | |
| Screen | | | | | B | 19 | | | |
| / | 1 | / | 1 | 1 | - / | 1 | 1 | 1 | |
| / | / | / | 1 | 1 | | 1 | 1 | 1 | |

Table 2: Electrostatic Discharge Immunity (Direct Contact)

| Tost Doints Locations | Test Levels | | | | | | | | |
|-----------------------|-------------|------|------|------|------|------|------|------|--|
| Test Points Locations | -2kV | +2kV | -4kV | +4kV | -6kV | +6kV | -8kV | +8kV | |
| Frame | | | | | 19 | 1/8 | | | |
| / | / | 1 | 1 | 1 | / | 1 | / | 1 | |
| 1 | 1 | 1 | / | 1 | 1 | / | / | 1 | |

DWIN Technology 6 www.dwin-global.com



3.2 EFT test

Test temperature: 25°C. Test humidity: 50%RH.

Test process: the product was placed on the test bench to perform contact and the smart screen is energized by the power supply coupled with a EFT generator as shown in Fig. 3.2 below. During the experimental process, it was observed whether abnormal reset, display or touch phenomena occurs. According to the experiment results, the performance is in line with the criteria GB/T 17626.2 B level and above.

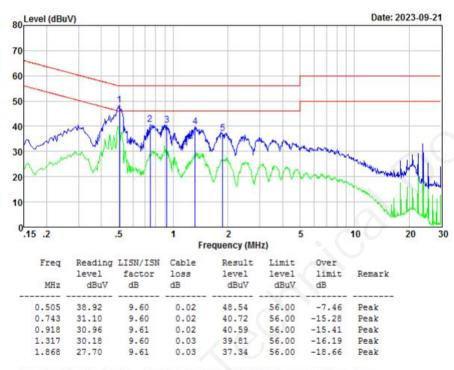
■ Test standard : □EN 61000-4-4:2012 □IEC 61000-4-4:2012 □GB/T 17626.4-2018 □Other:

| Test Points | | Test Levels(kV) | | | | | | | | |
|--------------|-----------|-----------------|------|------|------|------|------|------|-------|--|
| | | -0.5 | +0.5 | -1.0 | +1.0 | -2.0 | +2.0 | -4.0 | +4.0 | |
| | L | | | | | A | A | | | |
| DC | N | | | | | A | 4 | | | |
| - | Earth | 1 | 1 | 1 | 1 | 1 | 1 | / | 1 | |
| Power ports | L+N | | | | | A | A | | 1,000 | |
| | L + Earth | 1 | 1 | 1 | 1 | 1 | 1 | 1 | 1 | |
| | N + Earth | / | / | 1 | 1 | 1 | / | 1 | 1 | |
| | L+N+Earth | 1 | / | 1 | 1 | 1 | / | 1 | 1 | |
| Signal ports | / | 1 | / | 1 | 1 | 1 | 1 | 1 | 1 | |

3.3 CE test

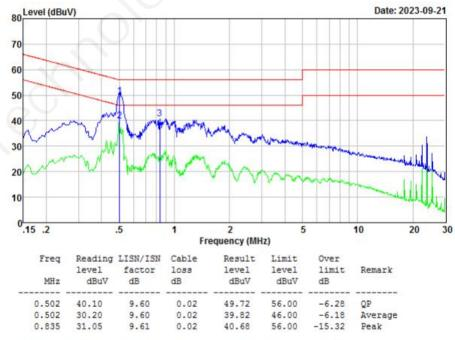
| Test Item | Test Standard | Result |
|-----------|---------------|------------------|
| CE | Class B | Normal operation |

LINE



Remarks: Result Level = Reading level + LISN/ISN factor + Cable loss

NEUTRAL



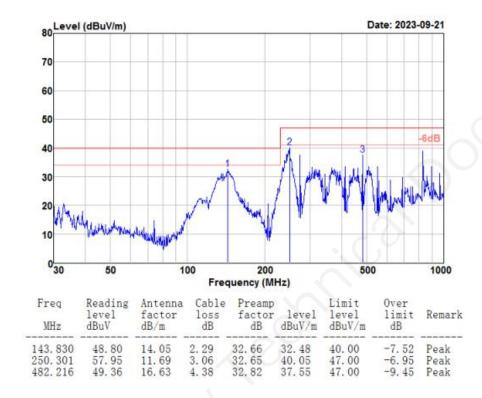
Remarks: Result Level = Reading level + LISN/ISN factor + Cable loss



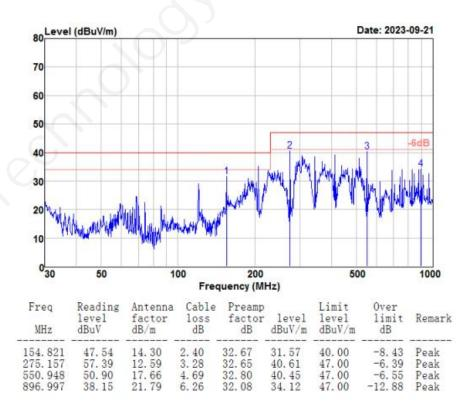
3.4 RE test

| Test Item | Test Standard | Result |
|-----------|---------------|------------------|
| RE | Class B | Normal operation |

HORIZONTAL



VERTICAL



3.5 CS test

| ■ Test standard : □EN 61000-4 | 1-6:2014 □ IEC | 61000-4-6:2013 | ■ GB/T 17626.6- | 2017 | |
|------------------------------------|--------------------|----------------|-----------------|----------------|--|
| □ Other: | | | | | |
| ■ Modulation: ■ Amplitude 80% | ,1kHz sine wave | □Amplitude 80° | %,2Hz sine wave | □Other: | |
| ■ Dwell time: ■ 1s □3s □ | other: | | | | |
| ■ Frequency Step Size : ■ 1 % of p | receding frequency | value 🗆 other | | | |
| \$25 | ×× | | | W ₀ | |

| Coupling Line | Frequency Range | Voltage Level(e.m.f.) | Result | |
|----------------|-----------------|-----------------------|--------|--|
| | (MHz) | (V) | | |
| Power terminal | 0.15-80 | 10 | Α | |

Performance Criterion:

- A. Normal performance within limits specified by the manufacturer, requestor or purchaser;
- B. Temporary loss of function or degradation of performance which ceases after the disturbance ceases, and from which the equipment under test recovers its normal performance, without operator intervention;
- C. Temporary loss of function or degradation of performance, the correction of which requires operator intervention;
- D. Loss of function or degradation of performance which is not recoverable, due to damage to hardware or software, or loss of data.

DWIN Technology 10 www.dwin-global.com



4. Packaging & dimensions


| Form Factor | 121.92(W) × 73.15(H) × 15.38(T) mm |
|----------------------------|--|
| Installation Dimensions | Positioning hole: 106.50(+0.3mm)×68.30(+0.3mm) |
| Net Weight | 140g |

Packaging Standards

| Model | Dimensions | Layer Quantity/Layer | | Quantity(Pcs) |
|----------|----------------------------|----------------------|----|---------------|
| Carton1: | 220mm(L)×160mm(W)×47mm (H) | 1 | 2 | 2 |
| Carton2: | 250mm(L)×200mm(W)×80mm (H) | 1 | 4 | 4 |
| Carton3: | 320mm(L)×270mm(W)×80mm (H) | 1 | 8 | 8 |
| Carton4: | 450mm(L)×350mm(W)×300mm(H) | 2 | 30 | 60 |
| Carton5: | 600mm(L)×450mm(W)×300mm(H) | 2 | 60 | 120 |


Disclaimer: The product design is subject to alternation and improvement without prior notice.

DWIN Technology 11 www.dwin-global.com



5. Debugging tools

It is recommended for new users of DWIN smart LCMs to purchase official accessories. For more details, please refer to customer service center.



6. T5L series IC features

- (1) Mature and stable 8051 core which is the most widely used with the maximum operating frequency of T5L is up to 250MHz, 1T(single instruction cycle)high speed operation.
- (2) Separate GUI CPU Core running DGUS II System:
 - High-speed display memory, 2.4GB/S bandwidth.
 - 2D hardware acceleration, the decompression speed of JPEG is up to 200fps@1280*800 and the UI with animation and icons as its main feature is extremely cool and smooth.
 - Images and icons stored in JPEG format. Adopt Low-cost 16Mbytes SPI Flash.
 - Support CTP or RTP with adjustable sensitivity and maximum 400 Hz touch frequency.
 - 1-way 15bit 32Ksps PWM digital power amplifier driver loudspeaker, save power amplifier cost and achieve high signal-to-noise ratio and sound quality restoration.
 - 128Kbytes variable storage space for exchanging data with OS CPU Core and memory.
 - Support DGUS development and simulation on PC. Support background remote upgrade.
- (3) Separate CPU (OS CPU) core runs user 8051 code or DWIN OS system and user CPU is omitted in practical application:
 - Standard 8051 architecture and instruction set, 64Kbytes code space, 32Kbytes on-chip RAM.
 - 64 bit integer mathematical operation unit (MDU), including 64 bit MAC and 64 bit divider.
 - 28 IOs, 4-channel UARTs, 1-channel CAN, up to 8-channel 12-bit A/Ds and 2-channel 16-bit PWM of adjustable resolution.
 - Support IAP on-line simulation and debugging with unlimited number of breakpoints.
 - Upgrade code online through DGUS system.
- (4) 1Mbytes on-chip Flash with DWIN patent encryption technology ensure code and data security.
- (5) Operating temperature ranges from -40°C to +85°C(IC operating temperature customizable from -55°C to 105°C).

DWIN encourages users to design your own customized product based on T5L



7. Revision records

| Rev | Revise Date | Content | Editor |
|-----|-------------|---------------|---------|
| 00 | 2024-02-18 | First Edition | Xu Ying |

Please contact us if you have any questions about the use of this document or our products, or if you would like to know the latest information about our products:

• Customer service Tel: +86 400 018 9008

Customer service email: dwinhmi@dwin.com.cn

DWIN Developer Forum: https://forums.dwin-global.com/

Thank you all for continuous support of DWIN, and your approval is the driving force of our progress!