, cumet



DMG48270C043_04WTC

Features:

• Based on T5L0, running DGUS II system, commercial grade.


Lech,

- 4.3-inch, 480*272 Pixels resolution, 262K Colors, TV-TN-TFT-LCD.
- Capacitive touch screen.



1. Hardware and interface

1.1Hardware interface



1.2 Interface description

1 2 3 4 5 6	T5L0 ASIC LCM interface CTP interface User interface	Developed by DWIN. Mass production in 2020,1MBytes Nor Flash on the chip, 512KBytes used to store the user database. Rewrite cycle: over 100,000 times FPC40_0.5mm, RGB interface COB structure, IIC interface 10Pin_1.0mm latching socket for power supply and serial communication. Download rate(typical value): 12KByte/s
3 4 5	CTP interface User interface	COB structure, IIC interface 10Pin_1.0mm latching socket for power supply and serial communication.
4 5	User interface	10Pin_1.0mm latching socket for power supply and serial communication.
5		
6	Flash	16MBytes NOR Flash, for fonts, pictures and audio files. Rewrite cycle: over 100,000 times
•	Buzzer	3V passive buzzer. Power: <1W
7	SD interface	FAT32. Download files by SD interface can be displayed in statistics. Download rate: 4Mb/s
8	PGT05 interface	When product crashes by accident, you can use PGT05 to update DGUS kernel and make the product return to normal
.4	1 ect	noiocies
2		

2. Specification parameters

2.1 Display parameters

LCD Type	TV-TN, TFT LCD		
Viewing Angle	TV viewing angle, 70°/70°/40°/30° (L/R/U/D)		
Resolution	480×272 pixels (0°/90°/180°/270°)		
Color	18-bit 6R6G6B		
Active Area (A.A.)	95.04mm (W)×53.86mm (H)		
View Area (V.A.)	-		
Backlight Mode	LED		
Backlight Service Life	>20000 hours (Time of the brightness decaying to 50% on the condition of continuous working with the maximum brightness)		
Brightness	250nit		
Brightness Control	0~100 grade (When the brightness is adjusted to 1%~30% of the maximum brightness, flickering may occur and is not recommended to use in this range)		
Note: Long time display of high contrast still image over 30 minutes may lead to display residual			

Note: Long time display of high contrast still image over 30 minutes may lead to display residual shadow, please use screen saver to avoid this problem.

2.2 Touch parameters

Туре	CTP (Capacitive touch panel)
Structure	G+G structure with surface cover of Asahi tempered glass
Touch Mode	Support point touch and drag
Surface Hardness	6Н
Light Transmittance	Over 90%
Life	Over 1,000,000 times touch

2.3 Serial interface parameters

Mode	UART2: ON=TTL/CMOS; OFF=RS232 UART4: ON=TTL/CMOS; OFF=RS232, (Only available after OS configuration)				
	Test Condition	Min	Тур	Max	Unit
	Output 1, lout = -4mA	2.7	3.2	-	V
Voltage Level	Output 0, lout = 4mA	-	0.1	0.4	V
	Input 1	2.4	3.3	5.5	V
	Input 0	0	-	1.0	V
Baud Rate	3150~3225600bps, typical value of 115200bps				
Data Format	UART2: N81 UART4: N81/E81/O81/N82, 4 modes (OS configuration)				
Interface Cable	10Pin_1.0mm				

2.4 Electrical specifications

Rated Power	<5W			
Operating Voltage	4.5~5.5V, typical value of 5V			
Operating Current	200mA	VCC=5V, max backlight		
Operating Current	70mA VCC=5V, backlight off			
Recommended power supply: 5V 1A DC				

2.5Operating environment

Operating Temperature	-20℃~70℃ (5V @ 60% RH)
Storage Temperature	-30℃~80℃
Conformal Coating	None
Operating Humidity	10%~90%RH, typical value of 60% RH

3. Reliability test

3.1Electrostatic discharge test

Test temperature: 25°C. Test humidity: 50%RH.

Test process: the product was placed on the test bench to perform contact and air discharge in turn of the serial screen iron frame and display area as shown in Fig.3.1 below. During the experimental process, it was observed whether the screen is dead, black, white, splash, or reboot. According to the experiment results, the performance is in line with the criteria GB/T 17626.2 B level and above.



3.1 Electrostatic discharge test

Discharge Type	Discharge Value	Result
Contact discharge	±4KV	Normal operation
Air discharge	±4KV	Normal operation



3.2 EFT test

Test temperature: 25°C. Test humidity: 50%RH.

Test process: the product was placed on the test bench to perform contact and the smart screen is energized by the power supply coupled with a EFT generator as shown in Fig. 3.2 below. During the experimental process, it was observed whether abnormal reset, display or touch phenomena occurs. According to the experiment results, the performance is in line with the criteria GB/T 17626.2 B level and above.

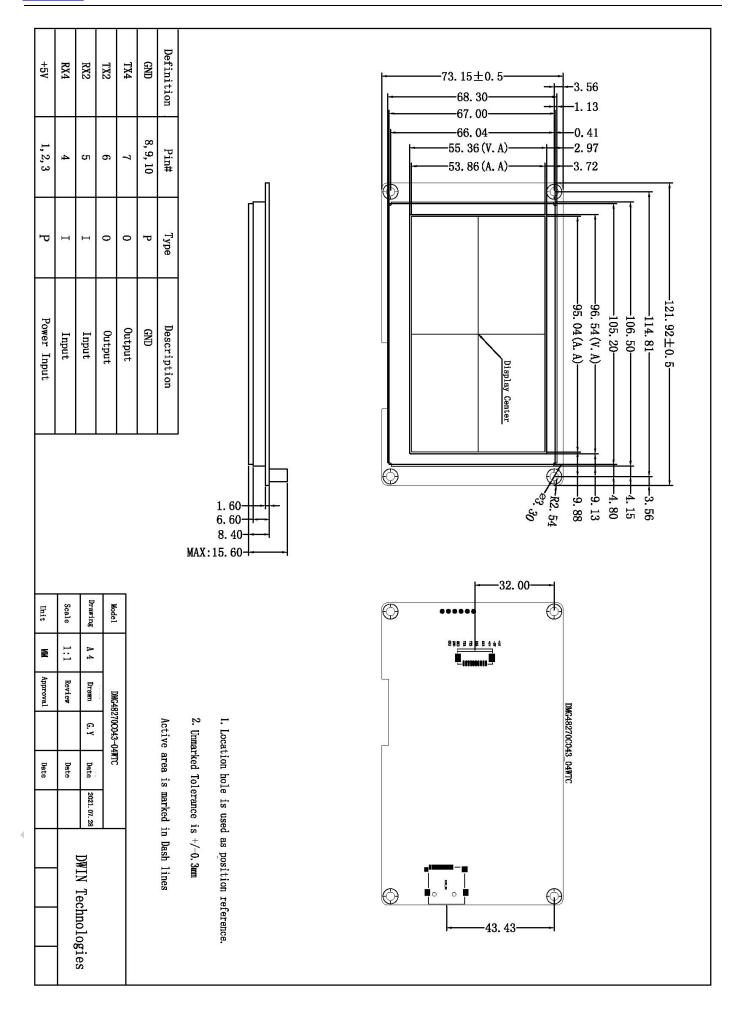


3.2 EFT test

Test Item	Test Standard	Result
Power supply	±1KV;100KHz	Normal operation
	ologie	
~9	Scul	
OMM '		


Professional, Creditable, Successful

Installation Dimensions Positioning hole: 106.50(+0.3mm)×68.30(+0.3mm) Net Weight 125g Packaging Standards Layer Quantity/Layer Quantity/ Quantity/ Carton1: 220mm(L)×160mm(W)×47mm (H) 1 2 2 4 Carton2: 250mm(L)×200mm(W)×80mm (H) 2 2 4 8 Carton3: 320mm(L)×270mm(W)×80mm (H) 2 25 50 Carton4: 435mm(L)×335mm(W)×290mm(H) 2 60 120 isclaimer: The product design is subject to alternation and improvement without prior notice. isclaimer: The product design is subject to alternation and improvement without prior notice.	Form Factor	121.92mm (W)×73.15mm (H)×15.60	mm (T)			
Packaging StandardsModelDimensionsLayerQuantity/LayerQuantity/LCarton1:220mm(L)×160mm(W)×47mm (H)122Carton2:250mm(L)×200mm(W)×80mm (H)224Carton3:320mm(L)×270mm(W)×80mm (H)248Carton4:435mm(L)×335mm(W)×290mm(H)260120Carton5:600mm(L)×430mm(W)×290mm(H)260120sclaimer: The product design is subject to alternation and improvement without prior notice.		Positioning hole: 106.50(+0.3mm)×68.30(+0.3mm)				
ModelDimensionsLayerQuantity/LayerQuantity/(Carton1:220mm(L)×160mm(W)×47mm (H)122Carton2:250mm(L)×200mm(W)×80mm (H)224Carton3:320mm(L)×270mm(W)×80mm (H)248Carton4:435mm(L)×335mm(W)×290mm(H)22550Carton5:600mm(L)×430mm(W)×290mm(H)260120sclaimer: The product design is subject to alternation and improvement without prior notice.	Net Weight					
Carton1: 220mm(L)×160mm(W)×47mm (H) 1 2 2 Carton2: 250mm(L)×200mm(W)×80mm (H) 2 2 4 Carton3: 320mm(L)×270mm(W)×80mm (H) 2 4 8 Carton4: 435mm(L)×335mm(W)×290mm(H) 2 25 50 Carton5: 600mm(L)×430mm(W)×290mm(H) 2 60 120	Packaging Standar	rds			X	
Carton2:250mm(L)×200mm(W)×80mm (H)224Carton3:320mm(L)×270mm(W)×80mm (H)248Carton4:435mm(L)×335mm(W)×290mm(H)22550Carton5:600mm(L)×430mm(W)×290mm(H)260120isclaimer: The product design is subject to alternation and improvement without prior notice.	Model	Dimensions	Layer	Quantity/Layer	Quantity(Pcs	
Carton3:320mm(L)×270mm(W)×80mm (H)248Carton4:435mm(L)×335mm(W)×290mm(H)22550Carton5:600mm(L)×430mm(W)×290mm(H)260120sclaimer: The product design is subject to alternation and improvement without prior notice.	Carton1:	220mm(L)×160mm(W)×47mm (H)	1	2	2	
Carton4: 435mm(L)×335mm(W)×290mm(H) 2 25 50 Carton5: 600mm(L)×430mm(W)×290mm(H) 2 60 120	Carton2:	250mm(L)×200mm(W)×80mm (H)	2	2	4	
Carton5: 600mm(L)×430mm(W)×290mm(H) 2 60 120 sclaimer: The product design is subject to alternation and improvement without prior notice.	Carton3:	320mm(L)×270mm(W)×80mm (H)	2	4	8	
sclaimer: The product design is subject to alternation and improvement without prior notice.	Carton4:	435mm(L)×335mm(W)×290mm(H)	2	25	50	
× °	Carton5:	600mm(L)×430mm(W)×290mm(H)	2	60	120	
MINTECH		~	SO.	ithout prior notice.		
		~	SO.	ithout prior notice.		
		~	SO.	ithout prior notice.		



5. Debugging tools

It is recommended for new users of DWIN smart LCMs to purchase official accessories. For more details, please refer to customer service center.



6.T5L series IC features

DWA

Mature and stable 8051 core which is the most widely used with the maximum operating frequency of T5L is up to 250MHz, 1T(single instruction cycle)high speed operation.

Separate GUI CPU Core running DGUS II System:

- High-speed display memory, 2.4GB/S bandwidth.
- 2D hardware acceleration, the decompression speed of JPEG is up to 200fps@1280*800 and the UI with animation and icons as its main feature is extremely cool and smooth.
- Images and icons stored in JPEG format. Adopt Low-cost 16Mbytes SPI Flash.
- Support CTP or RTP with adjustable sensitivity and maximum 400 Hz touch frequency.
- 1-way 15bit 32Ksps PWM digital power amplifier driver loudspeaker, save power amplifier cost and achieve high signal-to-noise ratio and sound quality restoration.
- 128Kbytes variable storage space for exchanging data with OS CPU Core and memory.
- Support DGUS development and simulation on PC. Support background remote upgrade.

(3) Separate CPU (OS CPU) core runs user 8051 code or DWIN OS system and user CPU is omitted in practical application:

- Standard 8051 architecture and instruction set, 64Kbytes code space, 32Kbytes on-chip RAM.
- 64 bit integer mathematical operation unit (MDU), including 64 bit MAC and 64 bit divider.
- 28 IOs, 4-channel UARTs, 1-channel CAN, up to 8-channel 12-bit A/Ds and 2-channel 16-bit PWM of adjustable resolution.
- Support IAP on-line simulation and debugging with unlimited number of breakpoints.
- Upgrade code online through DGUS system.
- (4) 1Mbytes on-chip Flash with DWIN patent encryption technology ensure code and data security.

(5) Operating temperature ranges from -40 $^{\circ}$ C to +85 $^{\circ}$ C (IC operating temperature customizable from -55 $^{\circ}$ C to 105 $^{\circ}$ C).

DWIN encourages users to design your own customized product based on T5L.

7. Revision records

Rev	Revise Date	Content	Editor
00	2021-09-13	First edition	Zheng Yunjia
01	2021-10-14	Correct temperature parameters	Zheng Yunjia
02	2021-11-04	Upgrade version	Zheng Yunjia
03	2022-06-15	Update brightness	FKX

Please contact us if you have any questions about the use of this document or our products, or if you would like to

know the latest information about our products:

Customer service Tel: 400 018 9008

Customer service QQ: 400 018 9008

Customer service email: dwinhmi@dwin.com.cn

DWIN Developer Forum: www.dwin-global.com

Thank you all for continuous support of DWIN, and your approval is the driving force of our progress!